

Portfolio for **mobile surface analysis**



Precisely determine roughness and waviness

Mahr's mobile measuring devices guarantee you precise measuring results with maximum mobility. The modern and easy way to measure – using tactile and optical metrology.

Quality assurance simple and everywhere

In production things always have to move quickly: Cycle rates are tight and throughput is planned far in advance. Mahr's mobile metrology allows you to measure the surface finish directly on site, and not just with large or heavy components: Our tools always provide you with reliable results, even when the measurements are complicated and you have to measure the components laterally or above your head.

Mahr's handy, compact measuring instruments have all of the important functions of a stationary instrument, regardless of whether you are measuring the surface texture or you want to perform a static test of 2D parameters. Mahr's mobile metrology is easy to handle, allowing you to preprogram so that you can get started on the workpiece immediately.

Advantages of Mahr mobile metrology:

- location-independent
- flexible
- easy to handle
- complex measurements
- compact
- preprogrammable
- start on workpiece immediately

Contents

Metrology for every need	Optical or tactile? Selecting the right measuring equipment	4
Optical 3D metrology	Sectors and applications	6
Optical 3D Metrology	Your surfaces in focus	8
	MarSurf CM mobile	10
	Software	12
Tactile 2D metrology	Sectors and applications	16
radile 25 metrology	Tactile systems at a glance	18
	MarSurf PS 10	20
	MarSurf M 310	24
	MarSurf M 410	30
	MarSurf M 510	38
	MarSurf PocketSurf IV	44
	Software, product sets and accessories	46
	MarSurf M 310/M 410 PC version with MarWin	50
	Spare parts and accessories	55
Roughness: Parameters	Removable folding card	67

MarSurf CM mobile

Mobile 3D surface measurement for use anywhere

Page 10

MarSurf PS 10 Mobile measuring made easy

Page 20

MarSurf M 310/ M 410 & MarWin Clever combination

Page 50

Optical or tactile? Selecting the right measuring equipment

When should you rely on tried and true tactile metrology and when does it make more sense to measure using established optical devices? As both methods are equally precise, delivering results with 99 percent accuracy, it always comes down to the surface structures you want to measure and which parameters are relevant for your production. Mahr offers you versatile solutions for both systems. The following criteria will help you make your selection:

Process values in accordance with ISO 21920 and ISO 25178

Tactile and optical devices identify the roughness and sometimes also the waviness of surfaces - all the while in compliance with the standards DIN EN ISO 21920 (formerly DIN EN ISO 4287 and DIN EN ISO 13565) and DIN EN ISO 25178, which allow for an extensive description of a surface.

Optical Tactile

In no time with established process values

Roughness, waviness and primary profiles describe the surface and its properties. The parameters derived from that provide information about the quality of the surface. This guarantees reliability in the production process and makes it possible to carry out incoming goods checks quickly.

Tactile	Optical
•	•
•	•
•	•
•	•

Statistical testing

When it comes to machined surfaces, structures are often no longer arranged in a certain direction but are distributed at random. A 2D section does not sufficiently describe them or, if it does, it is extremely time consuming. However, the extensive optical sampling of the surface provides more information and fast measuring results.

Tactile	Optical
•	•
0	
0	•
0	•



Measurement at the touch of a button

Simply place the probe arm on the surface, press the button and begin measurement - no need for complicated peripherals. Read the results directly on the display and print them out with the associated printer as desired. Enjoy all of this at an unbeatable price-performance ratio.

Tactile

Optical

- 0 0

0 0

Topological testing

When surfaces are extremely sensitive, soft, sticky or even discontinuous, non-contact and thus optical measurement is the method of choice. This applies equally to coated, inhomogeneous and complex surfaces as well as to surfaces without processing structures: It is best to scan and evaluate them optically.

Tactile

Optical

- 0
- 0 0

Easy accessibility

Both optical and tactile mobile devices enable reliable surface testing directly on the workpiece in the production hall. To examine surfaces, small depressions or drill holes that are difficult to access, the removable drive units in tactile tools also present a particular advantage.

Tactile

Optical

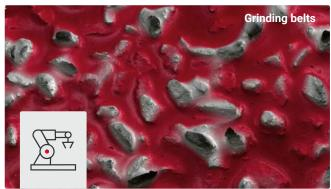


Sectors & applications



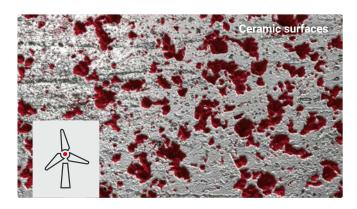
Automotive industry

Powertrains, batteries, car bodies, interiors, electronics and much more



Tool technology

Cutting and milling tools, micro tools, coatings and much more



Energy technology

Batteries, solar and fuel cells, gears and turbines



Printing industry & safety technology

Pressure cylinder and plates, banknotes, chip cards and much more

... as well as in other industries:

Medical technology, electronics & semiconductor technology, materials science and microsystems technology

Your surfaces

in focus

For each component to exhibit maximum performance, its surfaces must increasingly have special characteristics. That applies to shape deviations and roughness as well as waviness or geometric features. Only then do components qualify for further processing - otherwise they are discarded immediately. Powerful Mahr metrology provides you with the entire portfolio of characterization options based on precise measuring data. The topographical analyses range from particle analysis to angles, right down to layer thicknesses. This allows you to detect potential errors and take countermeasures even during production.

Visual observation

Microscope image or photo simulated depiction in the evaluations as well as 3D images

3D roughness (Sa, ...)

Extensive roughness evaluations as per ISO 25178

2D roughness (Rz, ...)

Profile roughness in accordance with ISO 21920, ISO 4287, ISO 13565, ASME B46.1, ISO 12085, VDA, SEP or MBN standards

Profile trace errors (△)

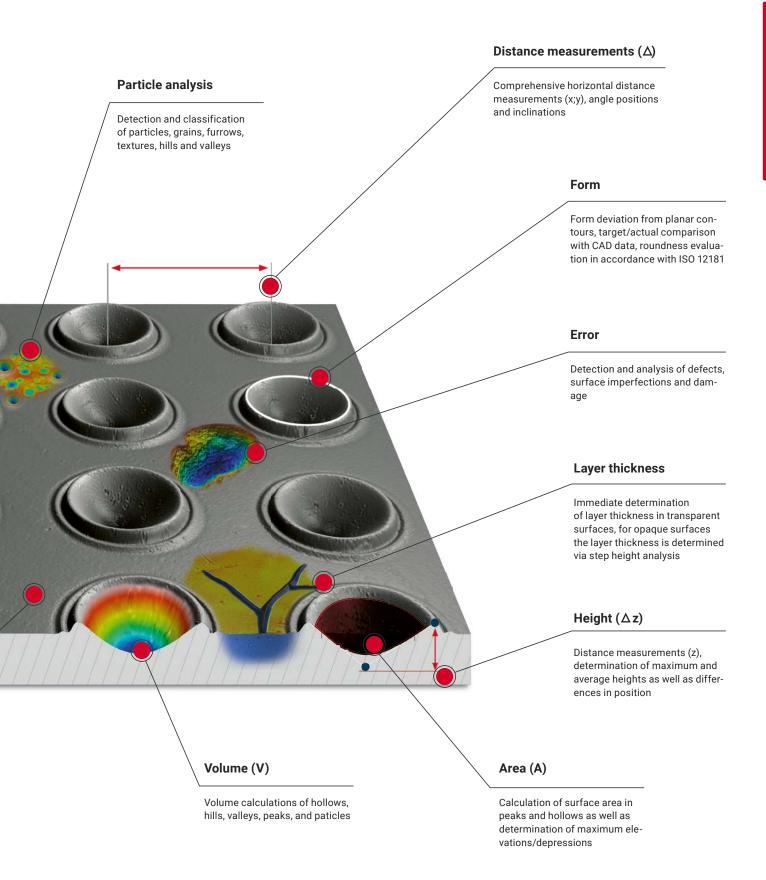
Linear errors compared to a target contour as well as straightness parameters as per ISO 12780

Contour analysis (≮, R)

Determining radii, circles, segments of a circle and angle determination including evaluation of half or full angles

Flatness (∠)

Determining the flatness of a full or partial surface, e.g. in accordance with ISO 12781



Mobile 3D surface measurement

for use anywhere

Regardless of whether the surface is sensitive, very large or even shiny: The MarSurf CM mobile combines the unique properties of a portable and robust measuring system for production with the established functionality of a stationary system. The MarSurf CM mobile provides reliable and accurate measurements. Thanks to confocal 3D metrology, your measurements are quick, non-contact and material-independent.

In particular for measurements on large objects and specimens that are difficult to move, such as rollers and car bodies, the MarSurf CM mobile will impress you with its compact size, giving you the option to stitch larger measuring fields at a consistently high resolution thanks to the motorized axes. Featuring a lens revolver, the option of a color camera and application-specific software solutions, the measuring system fulfills the requirements of a wide range of measuring tasks and can be used wherever your work requires it.

Mobile und non-contact

Regardless of workpiece dimensions and surface properties

HD stitching

High resolution, even with large measuring surfaces, due to motorized axes



Get to know the entire MarSurf CM portfolio!

Do you require a stationary measuring station or want an automated solution? Visit our website!

Versatile

Roughness and microgeometrical measurements in one system

Portable

Mahr

Compact system for quick use

1,200 x 1,200 px

camera resolution

Robust

Reliable results, even in the production environment

1.4 million

measuring points per individual measurement

 $0.13 \, \mu m$ minimum measuring point level

16 bit high dynamic range camera

maximum resolution

Unique specifications

Roughness measurements in accordance with ISO 21920, ISO 4287 and ISO 25178

Powerful measuring software

for any requirements

Controlling your measuring device is child's play with the intuitive measurement and control software from MarSurf Metrology. Innovative snapshot technology delivers results quickly and effectively: After you have arrived at the desired sample position, simply click for optimum measuring results. The software then automatically regulates all settings, including the focus range and brightness. In addition, the surface analysis software MarSurf Mountains for Mahr offers a comprehensive function package: Surface characteristics can be easily analyzed and processed.



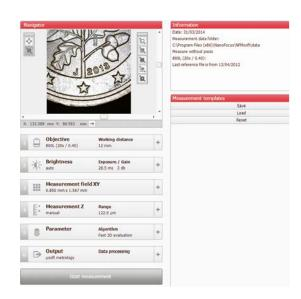
MarSurf Metrology Software (MSW)

The intuitive measurement and control software MarSurf MSW is an essential part of your measurements, guaranteeing you a smooth measuring routine.

Navigator function: Create overview images and conveniently define the desired measuring range using the mouse.

Template function: Save measuring parameters and positions as templates and complete semi-automated measuring series easily and simply.

Snapshot technology: After you have arrived at the desired sample position, simply click for optimum measuring results. The MarSurf MSW automatically regulates all of the settings, including the focus range and brightness. At the same time there is enough space for individual settings



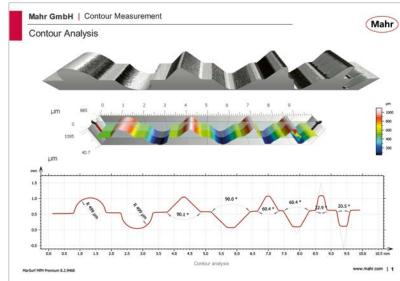
Software packages	Scope
MarSurf MSW	Standard
MarSurf MfM	Optional
Export formats	FITS, NMS, OMS, X3P, ASCII, SDF, SUR, TIF, BMP, STL
Language packs MarSurf MSW	German, English, French, Italian, Spanish, Portuguese, Polish, Russian, Turkish, Japanese, Korean, Chinese



MarSurf Mountains for Mahr Software (MfM)

The surface analysis software MarSurf MfM offers a comprehensive function package, which is required to display and analyze structure, roughness, waviness, step height, contours and other surface characteristics. The intuitive multilingual user interface makes it possible to create complex analytical reports at the touch of a button. Editing and evaluating measuring data is child's play. A variety of display options such as profile view, 3D reconstruction and detailed microscopic images create informative measuring protocols. It is easy for users to create and implement individual evaluation formulae.

The software always contains the most up-to-date standard parameters and filter functions and is available in the standard, extended and premium versions. Special modules for statistical evaluation or particle analysis, for example, are also available.

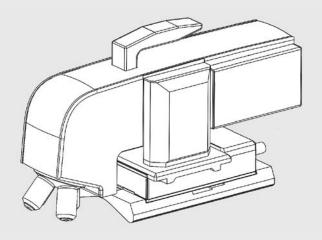


Effective evaluation and documentation

- · Evaluation at the touch of a button
- · Informative measuring reports
- · Customer-specific adaptation and evaluation
- · 3D analysis, ISO 25178, ISO 13565, ISO 12781
- 2D analysis, ISO 21920 as well as ISO 4287
- Geometry, volume, contour, CAD comparison

MarSurf CM mobile





11	7 ~	126	v	221	mm ³
41	/ X	1.30	X	7.34	111111

General information	
Measuring principle	Patented CMP technology (Confocal Multi Pinhole)
Light source	High-performance LED (505/475 nm), MTBF: 50,000 hours (color camera with high-performance white light LED)
Typical measuring time	2-8 s
Electrical power	Voltage: 100–240 V; frequency: 50–60 Hz, Power consumption: <50 W
Type of computer	Industrial PC/laptop
Cable length	Measuring instrument: 6 m

Configuration	
Tripod form	Mobile
Mass	8.3 kg
Positioning volume	50 × 50 × 35 mm ³
Path length measuring system x,y	Standard
System controller	Integrated
Active/passive vibration dampening	Optional

Sample properties	
Sample height (mm)	Flexible
Sample weight max. (kg)	Flexible
Sample surface	Reflectivity: 0.1–100%, coated, uncoated, reflective to diffuse

Measuring head		
Image acquisition module	max. number of measuring points in a single measurement $x * y$	1200 x 1200 = 1.44 Mio.
	max. image data at full resolution (Hz) ¹	25/100
	HDR function (16 Bit)	Standard
	Color photo	Optional
Maximum number of measuring points ²		1213 Mio.
Vertical measuring module	vertical adjustment range (motorized)	35 mm
	fine adjuster (Piezoelectric module, vertical adjustment range)	350 μm
Lens holder	4x revolver	Standard
	no revolver	Optional

Objective lenses ³	3200S	1600S	800S	800XS	320S	160S
Lens magnification	5x	10x	20x	20x	50x	100x
Lateral measuring range x, y	3200 µm	1600 μm	800 µm	800 µm	320 µm	160 µm
Lateral measuring range x × y	10.24 mm ²	2.56 mm ²	0.64 mm ²	0.64 mm ²	0.1024 mm ²	0.0256 mm ²
Extended lateral measuring range (stitching without data reduction)						
х, у	50 mm	46.4 mm	23.2 mm	23.2 mm	9.2 mm	4.6 mm
x×y	2500 mm ²	2152 mm ²	538 mm ²	538 mm ²	84.6 mm ²	21.1 mm ²
Numerical aperture NA	0.15	0.3	0.45	0.6	0.8	0.9
Working distance	20 mm	11 mm	3.1 mm	1 mm	1 mm	1 mm
Computational critical angle ⁴	8.6 °	17.5 °	26.7 °	36.9°	53.1 °	64.2 °
Vertical measuring range						
with motorized adjusting unit	19.9 mm	10.9 mm	3 mm	0.9 mm	0.9 mm	0.9 mm
with fine adjuster	-	0.35 mm	0.35 mm	0.35 mm	0.35 mm	0.35 mm
Measuring noises						
with motorized adjusting unit	354 nm	71 nm	25 nm	14 nm	14 nm	14 nm
with fine adjuster	_	14 nm	4 nm	3 nm	1 nm	1 nm
Vertical resolution						
with motorized adjusting unit	1000 nm	200 nm	70 nm	40 nm	40 nm	40 nm
with fine adjuster	-	40 nm	10 nm	8 nm	4 nm	2 nm
Sampling rate 1200 × 1200 px	2.67 µm	1.33 µm	0.67 µm	0.67 μm	0.27 µm	0.13 μm
Computational lateral optical critical resolution ⁵	1.93 µm	0.96 μm	0.64 μm	0.48 μm	0.36 µm	0.32 μm

Accuracy ^{6,7}		Standard	Uncertainty
Measurement	with objective lens 800XS	Ra = 1.63 µm	U = 0.040 μm, σ = 0.004 μm
uncertainty based on the example of roughness measurement.8, 9, 10, 11		Ra = 0.58 µm	U = 0.024 μm, σ = 0.0066 μm
		Ra = 0.23 μm	U = 0.010 μm, σ = 0.0050 μm
	with objective lens 320S	Ra = 0.079 µm	U = 0.010 μm, σ = 0.0022 μm

- 1. On request.
- 2. Maximum number of measuring points that can be recorded in a composite measurement.
- 3. Additional lenses available on request.
- 4. Theoretical critical angles on reflective surfaces, on real surfaces can achieve larger critical angles due to diffuse reflections.
- 5. Based on the example of 475 nm light source, calculated according to the Rayleigh criterion
- 6. VIM 2012
- 7. With fine adjuster
- 8. U as per ISO/IEC GUIDE 98-3:2008(E), GUM:1995, K=1.96 (level of confidence 95%)
- 9. σ determined for 25 measurements
- 10. Measured under the best possible conditions using PTB-certified standards. Results only valid for used standards
- 11. Evaluation according to ISO 4287



Sectors & applications



Automotive industry

Steering, brake system, gearbox, crankshaft, camshaft, cylinder head, cylinder block, turbocharger



Mechanical engineering

Bearings, shafts, racks, valves



Steel industry

Sheet and roller surfaces



Medical technology

Surface roughness measurement for hip and knee endoprostheses



Aerospace

Turbines and wings

Point by point,

line by line

This overview illustrates which of the Mahr measuring instruments best fits your individual measuring tasks.





	MarSurf PS 10 Page 20	MarSurf M 310 Page 24	
Probe system	Skidded prob	ne system	
Parameter	Ra, Rq, Rz, Ry (JIS), Rz (JIS), Rmax, Rp, Rp (ASME), Rpm (ASME), Rv, R3z, Rk, Rpk, Rvk, Mr1, Mr2, A1, A2, Vo, Rt, RPc, Rmr, tp (JIS, ASME) equivalent to Rmr, RSm, Rsk, S, CR, CF, CL, R, AR, Rx, Rzx, Rvt, Rpt, Rvt, Rmrk1, Rmrk2, Rak1, Rak2, Rs	Ra, Rq, Rz, Ry (JIS), Rz (JIS), Rmax, Rp, Rp (ASME), Rpm (ASME), Rv, R3z, Rk, Rpk, Rvk, Mr1, Mr2, A1, A2, Vo, Rt, RPc, Rmr, tp (JIS, ASME) equivalent to Rmr, RSm, Rsk, S, CR, CF, CL, R, AR, Rx, Rzx, Rvt, Rpt, Rvt, Rmrk1, Rmrk2, Rak1, Rak2, Rs	
Standards	x	х	
Measuring range (μm)	350 μm	350 µm	
Traversing length	17.5 mm	17.5 mm	
Auto-cutoff	х	X	
Memory	PDF protocol 1500, 10,000 results (can be extended with 32 GB SD card)		
Measuring programs	-	X	
Remote control/ASCII commands	-	X	
Tolerance	X	X	
Printer	_	x (via thermal printer)	
Scanner or keyboard	-	x (via USB-A)	
Ports	MarConnect, Micro-USB, microSD	USB-A for scanners, printers or wirelessly by dongle, MarConnect, micro USB and microSD card	
Data transfer	Cable	Cable or wireless	







MarSurf M 410 Page 30	MarSurf M 510 Page 38	MarSurf PocketSurf Page 44
Skidless probe system	Skidless probe system	Skidded probe system
DIN/ISO: Ra, Rq, Rz, Rmax, Rp, Rv, Rpk, Rk, Rvk, Mr1, Mr2, A1, A2, Vo, Rt, R3z, RPc, Rmr (3x), HSC, RSm, Rsk, Rdc, Rdq, Pa, Pt, PMr (3x), Pdc, Wa, Wt, WSm, Wsk, JIS: Ra, Rz, RzJIS94, Sm, S, ASME: RpA, Rpm, Rzx, Rvt, Rpt, Rvt, Rmrk1, Rmrk2, Rak1, Rak2, Rs MOTIF: R, Ar, Rx, W, Wx, Wte, CR, CL, CF, NR, NCRx, NW	Rt, Ra, Rq, Rz, Rp, Rv, Rsk, Rku, Rsm, Rc, Rpc, Rdq, Rmax, Rlq, Rda, Rla, Pt, Rk, Mr1, Mr2, Rpk, Rvk, Rpkx, Rvkx, a1, a2, Wt, Wa, Wca, Wq, Wz, Wp, Wv, Wsk, Wku, Wdq, Wmax, Wlq, Wda, Wla, Rmr30, Rmr60, Rmr90, sSt(g), sSt(f), Wsa(1-5), Wa0.8_05, Wa0.8_06, Wa0.8_07, Wa0.8_08, Wa0.8_09, Rpq, Rmq, Rvq, Pmr60, Pc, Pv, Pa, Pp, Wc, Wsw, R3z, WDt, WDSm, WDc, Ry, Wy, Py, Rzx	Ra - 6.35 μm/250 Ry, Rmax, Rz - 25.3 μm/999 μin
x	x	-
500 μm	1000 μm	Ra - 6.35 μm/250 Ry, Rmax, Rz - 25.3 μm/999 μin
26 mm	15 mm (M 510-15), 50 mm (M 510-50), 75 mm (M 510-75)	15 mm
x	-	-
PDF protocol 1500, 10,000 results (can be extended with 32 GB SD card)	Configurable	-
x	x	-
x	-	-
x	x	-
x (via thermal printer)	-	-
x (via USB-A)	x (via PC)	-
USB-A for scanners, printers or wirelessly by dongle, MarConnect, micro USB and microSD card	USB 2.0, USB 3.0, RS 232, QDAS, Excel PDF (fully configurable)	MarConnect, cable
Cable or wireless	Cable	Cable

Mobile measuring

made easy

The MarSurf PS 10 is the ideal entry level instrument for surface metrology: Its extraordinarily simple and intuitive operation along with numerous safety functions including the automatic cutoff make the device as easy to control as a cellphone. Due to its minimal size, it is also perfect for location-independent measurements - vertical, horizontal and even overhead if necessary. And thanks to the removable drive unit, the MarSurf PS 10 can be used flexibly in production.

The measuring instrument boasts three order options for increased flexibility: with stylus tip 2 μ m, 5 μ m and also a variant with a transverse drive unit (MarSurf PS 10 C2).

- Intuitive operation: As easy as using a smartphone and with a display that can rotate
- Creates complete PDF measuring records right in the measuring instrument and data backup as TXT, X3P, CSV and PDF file.
- Customized comments for the PDF measuring record entered directly into the MarSurf PS 10
- Error-free operation thanks to an integrated, removable roughness standard
- Automatic cutoff selection, ensuring that even nonspecialists get the correct measuring results





Always at hand

The calibration standard stays in the instrument and can be checked at any time.

Extremely easy to operate with detailed profile display

The large 4.3" high-resolution and backlit TFT touch display allows intuitive operation and precise representation of the measuring profile.



Perfect evaluation and documentation

Measuring records are automatically created in the instrument without the need for additional software.

measurements

can be stored in the instrument

parameters

Same range of functions as a laboratory instrument

TFT touch display similar to a smartphone

measurements without power supply


The removable drive unit, in conjunction with

the optional handheld support, lends this instrument added versatility where space is limited, e.g. in holes or when measuring small parts.

Important additional functions



1. Roughness measurement on shafts



2. Roughness measurement on flat surfaces



3. Roughness measurement with measuring stand ST-D



4. Removable drive unit for measurement in small bores

Scope of delivery

- MarSurf PS 10 basic unit
- Drive unit (detachable)
- 1 standard probe conforming to standards
- Built-in rechargeable battery
- Roughness standard integrated into housing (detachable), including Mahr calibration certificate
- Probe protection/vee block holder

- Charger/3 mains adapter
- · Operating instructions
- Carry case with shoulder strap
- USB cable
- Extension cable for drive unit (length 1.2 m)
- Height adjustment (integrated)
- Handheld support (only with item no. 6910235)

MarSurf PS 10

Item no. 6910230 (2 μ m stylus tip) | Item no. 6910232 (5 μ m stylus tip) | Item no. 6910235 (C2 for transverse tracing)

Measuring principle	Stylus method
Probe	Inductive skidded probe
Parameters	Ra, Rq, Rz, Ry (JIS), Rz (JIS), Rmax, Rp, Rp (ASME), Rpm (ASME), Rv, R3z, Rk, Rpk, Rvk, Mr1, Mr2 A1, A2, Vo, Rt, RPc, Rmr, tp (JIS, ASME) equivalent to Rmr, RSm, Rsk, S, CR, CF, CL, R, AR, Rx, Rz, Rvt, Rpt, Rvt, Rmrk1, Rmrk2, Rak1, Rak2, Rs
Unit of measurement	metric/inches
Measuring range	0.350 mm
Profile resolution	8 nm
Filter as per ISO/JIS	Gaussian filter as per ISO 16610-21 (formerly ISO 11562), special filter as per DIN EN ISO 13565-1, Ls filter as per DIN EN ISO 3274 (can be switched off), DIN EN ISO 21920
Cutoff Ic as per ISO/JIS	0.25 mm, 0.8 mm, 2.5 mm, automatic filter detection
Traversing length Lt as per ISO/JIS	S 1.5 mm, 4.8 mm, 15 mm, N x Lc, variable, automatic
Traversing length as per ISO 12085 (MOTIF)	1 mm, 2 mm, 4 mm, 8 mm, 12 mm, 16 mm
Total length In as per ISO/JIS	1.25 mm, 4.0 mm, 12.5 mm
Number n of sampling lengths as per ISO/JIS	selectable: 1 to 16
Stylus tip	2 μm (Item no. 6910230)
	5 μm (Item no. 6910232)
Measuring force (N)	0.00075
Calibration function	dynamic; Ra, Rz, Rsm
Memory	max. 3,900 profiles, max. 500,000 results, max. 1,500 PDF measuring records, expandable to 32 GB with microSD card (320x memory capacity)
Languages	German, English, French, Italian, Spanish, Portuguese, Dutch, Swedish, Russian, Polish, Czech, Japanese, Chinese, Korean, Hungarian, Turkish, Romanian
Miscellaneous	Lock/password protected, date/time
Data interface	USB, MarConnect (bidirectional), microSD slot for SD/SDHC cards up to 32 GB
Protection rating	IP 40
Battery	Lithium-ion battery, 3.7 V, at least 1200 measurements
Long-range AC adapter	100 to 264 V
Dimensions	160 x 77 x 50 mm

Adds value to **mobile** roughness measurement

Are you used to using your smartphone to access your data anytime, wherever you are? That is exactly what Mahr's new MarSurf M 310 provides you with: A flexible all-rounder for the mobile recording and evaluation of measuring data. Simple operation and a robust design

make the new Mahr product perfectly suited for use in production, where dirt and dust can clog the instrument and it is often users with little prior knowledge performing the quality control.

For all those who need more

The MarSurf M 310 has the same functions as the PS 10 but has even more significant added benefits for you:



Print directly, document easily

Measuring results on paper? Sometimes still the fastest way! The mobile printer allows you to save data on thermal paper, which can then be added directly to the workpiece.



Preprogrammed measuring functions for immediate measuring success

A variety of measuring parameters can be defined, saved and then called up on the work-piece in the device settings. If you like, it even works using a barcode scanner, which simply connects to the MarSurf M 310. This allows even workers without expert knowledge or training to determine reliable roughness parameters.



Robot ready: Integrate instrument directly in the production line

The MarSurf M 310 and its interfaces can be directly integrated into your production lines, such as for measuring tasks on the robot arm. They control the measuring instrument remotely – conveniently from your computer, for example.

Status at a glance

Instrument status at a glance thanks to two easily visible status LEDs. Depending on the signal color, a measurement is underway, data are being transferred or an error has been detected. Standby mode shows the charging status.



Equipped for virtually any environment: The robust skidded probe system means that the measuring instrument is less sensitive to vibrations. The PHT probe is easy to clean thanks to its open skid.

Modern optics, perfect display

A high resolution, backlit 4.3" TFT display ensures precise display of your measuring results. It is operated directly via the touchscreen – just as you are used to with your smartphone.

IATF compliant

The tried and true MarConnect duplex interface enables the transmission of a measuring equipment ID with each measurement. This makes measuring results traceable at any time.

Software with a success guarantee

Mahr

With this measuring instrument, you can reliably determine roughness parameters even without expert knowledge or training - thanks to intuitive software, clear menu structures and preprogrammed measuring functions.

Flexible all-rounder

for your quality assurance



Thanks to its compact design, the MarSurf M 310 is the perfect companion for mobile measuring tasks. Whether horizontal, vertical or overhead, you benefit from the simple, network-independent handling. The removable drive unit allows you to take fl exible measurements with the MarSurf M 310 and the M 410, even in the tightest of spaces. Its large, bright, 4.33" display offers easy operation and a maximum overview while its operating concept enables intuitive handling without training. Despite its compact size, the M 310 boasts 41 parameters, offering the same range of functions as a laboratory instrument.



A standard hand scanner can be easily connected by USB or wirelessly to control the measuring instrument. This allows you to simply scan data or codes instead of entering them manually.

Options:

- · Scan a QR/barcode on the workpiece to start the assigned program
- · Scan a QR/barcode on the workpiece to input workpiece information (drawing no. etc.) into profile information

Precious helpers

The handheld support provides real added value for your work: The proven accessory considerably expands the field of application.

The hand-held support makes it possible to flexibly position the probe without a costly measuring tripod.



Simple overhead measurement of small parts



Measurements of end faces of workpieces

MarSurf M 310

Item no. 6910260 (2 μ m stylus tip) | Item no. 6910265 (5 μ m stylus tip) | Item no. 6910264 (C2 for transverse tracing)

Measuring principle	Stylus method
Probe	Inductive skidded probe
Parameters	Ra, Rq, Rz, Ry (JIS), Rz (JIS), Rmax, Rp, Rp (ASME), Rpm (ASME), Rv, R3z, Rk, Rpk, Rvk, Mr1, Mr2, A1, A2, Vo, Rt, RPc, Rmr, tp (JIS, ASME) equivalent to Rmr, RSm, Rsk, S, CR, CF, CL, R, AR, Rx, Rzx, Rvt, Rpt, Rvt, Rmrk1, Rmrk2, Rak1, Rak2, Rs
Unit of measurement	metric/inches
Measuring range	0.350 mm
Profile resolution	8 nm
Filter as per ISO/JIS	Gaussian filter as per ISO 16610-21 (formerly ISO 11562), special filter as per DIN EN ISO 13565-1, Ls filter as per DIN EN ISO 3274 (can be switched off), DIN EN ISO 21920
Cutoff Ic as per ISO/JIS	0.25 mm, 0.8 mm, 2.5 mm, automatic filter detection, variable
Shorter cutoff as per ISO/JIS	selectable
Traversing length Lt as per ISO/JIS	1.5 mm, 4.8 mm, 15 mm, N x Lc, variable, automatic
Traversing length as per ISO 12085 (MOTIF)	1 mm, 2 mm, 4 mm, 8 mm, 12 mm, 16 mm
Total length In as per ISO/JIS	1.25 mm, 4.0 mm, 12.5 mm
Number n of sampling lengths as per ISO/JIS	selectable: 1 to 16
Stylus tip	2 µm (Item no: 6910260), 2 µm with printer (Item no: 6910267)
	5 μm (Item no: 6910265), 5 μm with printer (Item no: 6910268)
Measuring force (N)	0.00075
Calibration function	dynamic; Ra, Rz, Rsm
Memory	min. 3900 profiles, min. 500,000 results, min. 1500 PDF measuring records, expandable to 32 GB with microSD card (320x memory capacity)
Languages	German, English, French, Italian, Spanish, Portuguese, Dutch, Swedish, Russian, Polish, Czech, Japanese, Chinese, Korean, Hungarian, Turkish, Romanian
Miscellaneous	Lock/password protected, date/time
Data interface	USB A, USB B, MarConnect (bidirectional), microSD slot for SD/SDHC cards up to 32 GB
Protection rating	IP 40
Battery	Lithium-ion battery, 3.7 V, at least 1200 measurements
Long-range AC adapter	100 to 264 V
Dimensions	160 x 77 x 50 mm

Best connections

for secure data

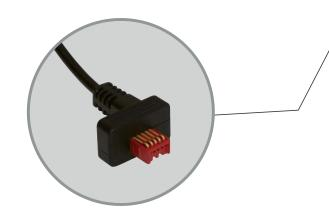
To save your measuring data, the MarSurf M 310 and M 410 instruments have a variety of interfaces available: Data can be transferred wirelessly or by USB, micro USB or the proven MarConnect duplex interface. The latter also transmits a measuring equipment ID, ensuring that your measuring results are traceable.

Simply choose between complete measuring records in PDF format, individual measuring values or a CSV file.

MarConnect duplex interface

for the MarCom Professional data transmission software


Equipped with the proven MarConnect duplex interface, the MarSurf M 310 and M 410 make it possible to transmit a measuring equipment ID with each measurement. This makes it possible to reliably record which measuring instrument performed a certain check in order to guarantee the traceability of your measuring results.

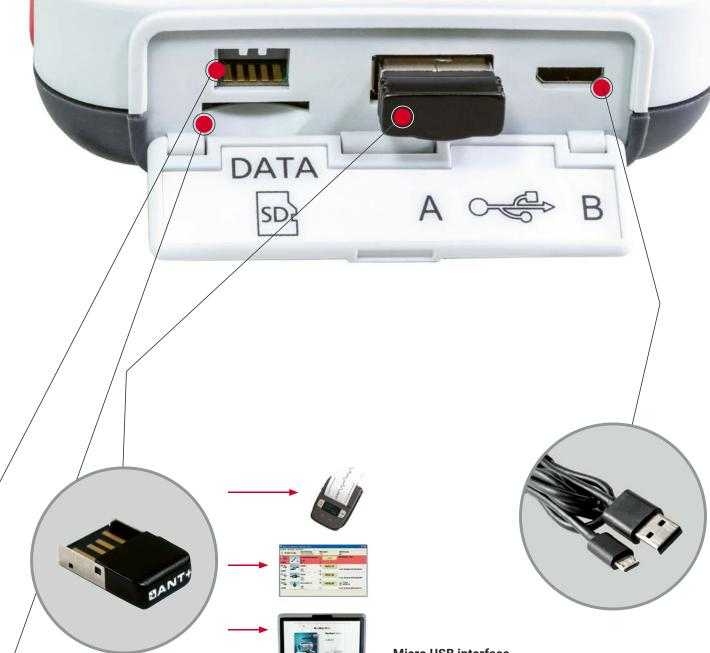


SD slot

for a microSD or MicroSDHC card up to 32 GB, to which the profiles, profiles with results, results and/or measuring records can be saved.

If necessary, a software update can be carried out using a microSD card.





USB-A interface

for connecting, for example, a USB wireless adapter, USB or wireless printer, barcode scanner, a mouse or keyboard

- · Printing results and profiles
- Wireless data transmission to MarCom software to save the results, e.g. in Excel or a virtual interface box
- Use the M 310/M 410 as a drive unit with the MarWin Easy Roughness software. The mobile measuring instruments are controlled directly by the software.

Micro USB interface to connect to the PC

The MarSurf M 310 and M 410 can be integrated into the production process via the micro USB interface and can be controlled remotely via ASCII commands - for example using software for statistical process control. A computer monitors measuring series over longer periods of time or statistically evaluates them according to superordinate aspects.

- · Starts a measurement with the current measuring conditions.
- · Calculates the parameters selected on the MarSurf M 310/M 410 with the set evaluation conditions.
- · Transfers all calculated parameter results in one string that ends with <CR>.

Simple, innovative, flexible -

modern surface metrology to be used by hand


Mobile recording and evaluation of measuring data has never been this easy. The MarSurf M 410 is convenient and flexible to use – just a like a modern smartphone. It has a handy touch display, an integrated PDF memory, innovative accessories, and can transfer data wirelessly - all of which effectively simplifies your workload.

Benefit from functions that only Mahr can offer you. In addition to the practical and efficient design and the flexibility this offers, the MarSurf M 410 also has an automatic filter setting by detecting the surface structure. This automatic contacting also guarantees the unmatched reliability of your measurements. The magnetic 3-point holder for the probe arm and the freely combinable accessories offer additional process security.

- · Increased efficiency thanks to large integrated memory: More than 500,000 measuring programs and 1500 PDF reports, can be expanded by 32 GB (microSD)
- · Skidless probes ensure that the roughness and waviness can be measured without an additional measuring station being required - determination of R-, W-, and P-parameters
- · Safe measuring results thanks to automated cutoff option
- · Automatic zeroing ensures process and material safety
- · IATF ready simply activate/deactivate in the menu by automatically transferring the item and serial number of the measuring instrument
- · Free MarCom software to transfer data

Possible to separate the display and probe system

Optionally, you can use the measuring instrument as a mini mobile measuring station, for example by simply attaching the display to the wall using the supplied pivoted docking station



Magnetic probe holder

Probe arms can be changed quickly without tools and with additional protection: The magnetic 3-point holder ensures that the probe will not be broken in the event of a collision; it will simply be released by the magnetic holder.

Intuitive operation via touch display

Simple alignment of the probe system

The inclination is easy to correct via the menu-driven, graphic instructions.

Easy to operate just like a smartphone so that no training or introduction to the operating functions is required – you can just get started.

Creation of PDFs directly on the device

Practical: The device creates a complete PDF file without the need for additional software or transfer to a computer. Information can be added to the PDF files directly on the device.

Wireless data transmission

Connect your measuring instrument wirelessly e.g. to a PC and transfer your data to Microsoft Excel or other evaluation software.

Importing information using a scanner

Simply start your measuring program by scanning a QR or barcode. You do not need to enter any profile information as your saved measuring programs are linked with a corresponding code.



Flexible all-rounders with a wide range of accessories



Measuring results on paper? Despite sounding a little outdated, even in the digital age it is sometimes the fastest way to simply share data or documents. In this case, the mobile Star Micronics SM-L200 Bluetooth® printer is the perfect addition to your MarSurf M 410: It will enable you to save your work results directly on thermal paper.



Save measuring programs and link them directly with a QR or barcode. Or scan additional profile information into your program. The barcodes or QR codes for this can be easily displayed on a drawing or workpiece. This saves time and avoids errors in measuring - a real boost for your quality assurance.

Scope of delivery

Remain flexible, especially when taking measurements. In addition to various practical accessories, the MarSurf M 410 already comes with a comprehensive scope of delivery that is tailored to your requirements.

- · Docking station
- · Probe protection
- · Thermal paper
- · Sturdy hard case
- · Mains adapter with three adapters
- MarSurf M 410 measuring instrument
- BFW A 10-45-2/90° standard probe arm
- USB cable



Creation of PDFs on the device

Avoid additional work steps. The practical PDF function enables the device to create a complete PDF file directly without the need for additional software or transfer to a computer. Information can be added to the PDF fi les directly on the device. This will not only save you time but will also eliminate any potential error sources (e.g., due to incorrect assignment).



External control via mini USB port

In production lines the M 410 can, for example, by controlled remotely by ASCII commands via the mini USB port. This ensures that the quality can be checked on a continuous basis by the external software, which in addition to increasing the fl exibility also guarantees an increased level of process safety.

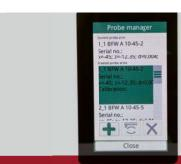


Hard case including thermal paper



MarSurf M 410 with ST-G measuring stand

Fexible all-rounder with a wide range of accessories



1. Probe arm management

The MarSurf M 410 offers unique probe arm management for creating, changing and deleting probe arms. The MarSurf M 410 comes with the default probe arm BFW A 10-45-2/90° (6852403) included in the set already created. The calibration data for a calibrated probe arm is saved.



The rotary knob for inclination correction can be used to align the datum plane of the MarSurf MD 26 drive unit ±1.0° to the surface of the measuring object. This wizard facilitates manual inclination setting of the datum plane on the drive unit.



3. Calibration function for new probes

Besides the calibration function for calibrating new probe arms, the instrument offers surface compensation for radii and inclinations (ARC-), a statistic function and also allows fast toggling between various profiles (P-, W-, roughness profile).



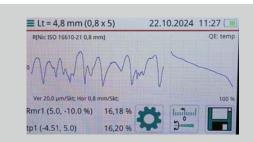
4. Hardware/docking station

The MarSurf M 410 set consists of the MarSurf M 410 control panel and the MarSurf MD 26 drive unit. Both instruments can be disconnected from each other and connected using the USB cable provided. The control panel can also be combined with the metal docking station, which features various inclination levels - for installing at the workstation, on the wall etc.



5. Automatic probe positioning

Contacting by motorized height drive up to 7.5 mm is already integrated in the instrument. The probe moves towards the surface and stops as soon as the surface is detected, and starts measuring. After the measurement, the probe is lifted off again and returns to the start position.



6. Intersection line C in % of Rz

Specifi cation of the intersection line C in μm or in % of Rz for the parameters Rmr and tp.

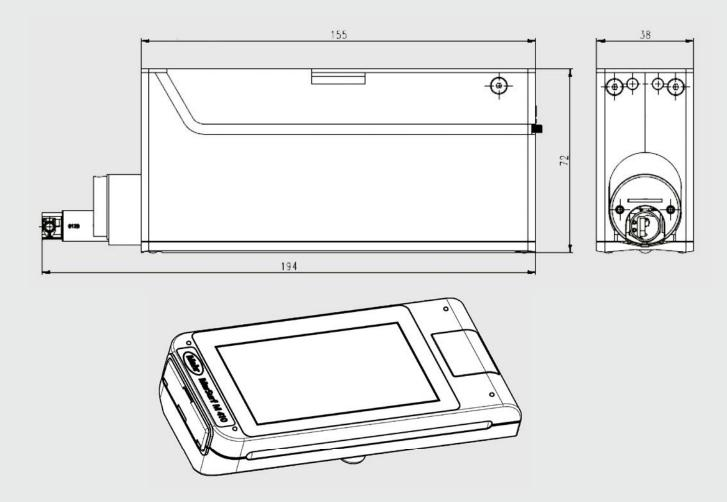


The instrument can be updated as soon as a new software version is available.



The M 410 can transmit data wirelessly via a wireless adapter, for example to the MarCom software. The values can be sent directly to Excel or other software. There are no annoying cables.

MarSurf M 410



General information	
Unit of measurement	metric/inch
Functional principle	datum plane drive unit for skidless probe system and integrated measuring channel
Profile determination	primary, waviness and roughness profile
Probe	inductive probe with interchangeable probe arms (magnetic), 2 μm stylus tip, measuring force 0.75 mN (standard)
Filter (as per DIN/JIS)	Gaussian filter as per DIN EN ISO 16610-21, sturdy Gaussian filter as per DIN EN ISO 16610-31, special filter as per DIN EN ISO 13565-1, Ls filter as per DIN EN ISO 3274 (can be switched off)
Standards	DIN/ISO/JIS/ASME/MOTIF
Parameters	DIN/ISO: Ra, Rq, Rz, Rmax, Rp, Rv, Rpk, Rk, Rvk, Mr1,

Cutoff Lc (as per ISO/JIS):	0.25 mm (0.010 in), 0.8 mm (0.03 in), 2.5 mm (0.1 in); freely adjustable between 0.08 mm (0.003 in) and 2.5 mm and (0.1 in); automatic	
Traversing length Lt for standard sets (as per ISO/JIS)	0.48 mm (0.019 in), 1.5 mm (0.06 in), 4.8 mm (0.192 in), 15 mm, (0.6 in) with half pre-/post travel, 0.4 mm (0.016 in), 1.25 mm (0.05 in), 4.0 mm (0.16 in), 12.5 mm (0.5 in) without pre/post travel, freely adjustable between 0.1 mm and 26 mm (0.004 in and 1.04 in); automatic	
Evaluation length le	0.4 mm (0.016 in), 1.25 mm (0.05 in), 4.0 mm (0.16 in), 12.5 mm (0.5 in)	
Number n of sampling lengths (as per ISO/JIS):	selectable: 1 to 16	
Shorter cutoff (as per ISO/JIS)	selectable	
Measuring range Profile resolution	500 μm (±250 μm), 50 μm (±25 μm) 7.6 nm, 0.76 nm	
Calibration function	Dynamic, Ra, Rz	
Languages	17, three of which Asian languages, German, English, French, Italian, Spanish, Portuguese, Dutch, Swedish, Russian, Polish, Czech, Japanese, Chinese, Korean, Hungarian, Turkish, Romanian	
Saving options	TXT, X3P, CSV, PDF file, memory can be expanded with microSD card (up to 32 GB) Results as txt file: max. 500,000 (in CSV format) PDF measuring records: max. 1500 Profiles in X3P: max. 3900 Profiles as txt file: max. 1200 with 32 GB microSD card > x320	
Miscellaneous	detachable MD26 drive unit, lock/password protection, tolerance monitoring highlighted in color, connection to MarCom software via data cable (duplex – USB), connection to PLC, connection to wireless Star Micronics SM-L200 Bluetooth® printer, save measuring programs	
Dimensions (L x W x H, excluding probe arm)	Control panel and drive unit connected: 198 mm x 77 mm x 97 mm	
Battery charging time	approx. 2 hours	
Interfaces/long-range AC adapter	USB-A, micro USB, MarConnect (USB, RS232), microSD slot for SD/SDHC up to 32 GB/100 – 264 V	
Protection class as per IEC 529/EN 60529	IP 40	
Weight	M 410: approx. 0.3 kg MD 26: approx. 1.120 kg	
Battery	lithium ion battery, 3.7 V, nominal capacity 11.6 Wh, for up to 500 measurements	
Traversing length (Lt)	0.1 mm to 26 mm (0.004 in and 1.04 in)	
Contacting speed	0.1 mm/s; 0.5 mm/s, 1.0 mm/s	
Positioning speed X	3 mm/s	
Travel path Z	7.5 mm, motorized	
Positioning speed Z	1 mm/s	
Zeroing the probe system	automatically to zero or specified in probe measuring range	
Inclination correction	±1°, manual	
Temperature (storage)	-15 °C to +60 °C	
Temperature (operation)	+10 °C to +45 °C	
Rel. humidity	30% to 85%, non-condensing	
AC adapter	90 – 264 V with connection adapter for Europe, UK, US and Australia	
Printer	Star Micronics SM-L200 Bluetooth® thermal printer, connection: Micro USB, wireless, paper width: 57.5 mm weight: 220 g including rechargeable battery 3.7 V	

Small measuring instrument for a wide range of applications

With the MarSurf M 510-15/510-50/510-75, Mahr presents a new mobile surface measuring instrument that impresses with its lightness and maneuverability. The compact all-rounder, which features a tactile skidless probe system, is available in three measuring lengths. So you can be sure that you will always find the right measuring instrument for your individual applications.

The MarSurf M 510-15/510-50/510-75 offers a measuring range of 1 mm with three variants in measuring lengths of 15 mm, 50 mm and 75 mm. You can use it to reliably and precisely determine the roughness and waviness of technical surfaces of all types of workpiece, such as shafts, camshafts, vent sealing lips, cylinder bores and metal sheets. You can easily install and set up the device yourself, as Mahr delivers it fully configured.




MarSurf M 510-15

Measuring in accordance with standards

The MarSurf M 510-15/510- 50/ 510-75 is used to determine roughness parameters and apply filters in accordance with stand-

Advantages

- Smallest skidless probe system on the market
- Measure waviness and large roughness values over a measuring length of up to 75 mm in accordance with standards
- Mobile and convenient testing of P, R and W parameters with just one instrument
- Highly versatile thanks to more than 1,000 measuring programs
- Software can be flexibly controlled with a PC, as it is Windows-compatible
- Extensive range of accessories for even more versatility



Version	ID no.	Measuring length	Dimensions L × W × H	Weight
MarSurf M 510-15	6910310	15 mm	52 × 28 × 40 mm	150 g
MarSurf M 510-50	6910311	50 mm	158 × 40 × 46 mm	200 g
MarSurf M 510-75	6910312	75 mm	158 × 40 × 46 mm	200 g

Reliable fast check for

roughness and waviness

Other features of the MarSurf M 510 make it extremely versatile: Thanks to its vibration resistance, for example, you can use the device in production environments or in machining centers without any problems. The motorized lifting and lowering of the stylus tip makes it a reliable and flexible companion for measuring surfaces.





MarSurf M 510-50 / M 510-75

- 50 and 75 mm versions also available for major roughness $(Rz > 50 \mu m, \lambda c = 8 mm)$
- Vibration-resistant > Possible applications in the production environment and machining centers
- Only instrument for the sheet metal industry with skidless probe system as per SEP 1941 (waviness parameter measurement WSA (1-5) on cold-rolled flats)
- · Motorized lifting/lowering of the stylus tip> The stylus tip is the only wear part and is always protected in the housing.
- · Easy installation and setup by the customer
- Measuring lengths 50 mm and 75 mm
- · Weight: 200 g
- · Use: steel sheet industry, metal sheets

MarSurf M 510-15

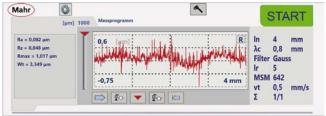
- · Compact size > flexible and mobile
- The vibration resistance means it can be used directly in production and machining centers.
- · Motorized lifting/lowering of the stylus tip
- · The stylus tip is the only wear part and is always protected in the housing.
- · Easy installation and setup by the customer
- Measuring length 15 mm
- Weight: 150 g

Intuitive software,

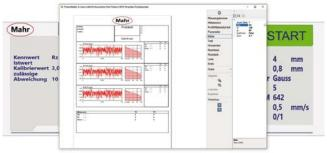
wide range of evaluations

The accompanying software is easy to use: Simply choose the features for the selected parameters and activate other measuring parameters and roughness filters from the settings. The measuring record editor can be used to directly convert the measured parameters to graphs. Result: A glance at the evaluation is enough to accept the quality testing.













Accessories

that guarantee progress



Measuring stand holder

Item number: 6910315

Compatible with MarSurf M 510-15 Ø8 mm



Handheld support holder

Item number: 6910316

Compatible with MarSurf M 510-15 Ø 24 mm



Adapter for PGK/GD 26 holder

Item number: 6910317

Compatible with MarSurf M 510-50/75



Adapter for MD 26 holder

Item number: 6910318

Compatible with MarSurf M 510-50/75

MarSurf M 510

6910310 - MarSurf M 510-15 | 6910311 - MarSurf M 510-50 | 6910312 - MarSurf M 510-75

Measuring range	1.000 μm	
Tip radius	2 μm	
Stylus tip angle	90°	
Remainder Rz0 when measuring on optical flat	where vt = 0.1 mm/s Rz0 \leq 20 nm, where vt = 0.5 mm/s Rz0 \leq 30 nm where vt = 1.0 mm/s Rz0 \leq 80 nm	
Measuring length	15 mm (M 510-15), 50 mm (M 510-50), 75 mm (M 510-75)	
Travel speed	0.1 – 2 mm/s	
Stylus tip guard	Electric lifter	
Number of measuring programs	> 1.000	
Filter	Gaussian, DIN EN ISO 16610-21, ISO 13565-1, VDA 2008, DIN EN ISO 16610-31	
ISO standards	DIN EN ISO 4287, DIN EN ISO 13565 (part 1 and 2), DIN EN ISO 21920-2 : 2021	
Other standards	Daimler MBN 31007, SEP 1941, JIS 0610	
Parameters	Rt, Ra, Rq, Rz, Rp, Rv, Rsk, Rku, Rsm, Rc, Rpc, Rdq, Rmax, Rlq, Rda, Rla, Pt, Rk, Mr1, Mr2, Rpk, Rvk, Rpkx, Rvkx, a1, a2, Wt, Wa, Wca, Wq, Wz, Wp, Wv, Wsk, Wku, Wdq, Wmax, Wlq, Wda, Wla, Rmr30, Rmr60, Rmr90, sSt(g), sSt(f), Wsa(1-5), Wa0.8_05, Wa0.8_06, Wa0.8_07, Wa0.8_08, Wa0.8_09, Rpq, Rmq, Rvq, Pmr60, Pc, Pv, Pa, Pp, Wc, Wsw, R3z, WDt, WDSm, WDc, Ry, Wy, Py, Rzx	
Data interfaces	USB 2.0, USB 3.0, RS 232, QDAS, Excel PDF (fully configurable)	
Measurements	52 x 28 x 40 mm (M 510-15), 158 x 40 x 46 mm (M 510-50, M 510-75)	
Weight	150 g (M 510-15), 200 g (M 510-50, M 510-75)	

Scope of delivery

- MiniProfiler MarSurf M 510-15, M 510-50 or M 510-75 and 3 m cable
- BMT evaluation software

- Case
- Calibration certificate

Compact skidded probe system for straightforward roughness measurement

Horizontal, vertical or overhead - the PocketSurf allows you to easily measure in any position depending on your purpose. Even difficult to reach surfaces e.g. on the inner and outer diameters are accessible. Select one of the two device options with either a stylus tip of 5 μ m /.0002" or 10 μ m/.0004" for even more flexibility.

- Measured path corresponding to 1, 3 or 5 times the cutoff wavelength
- 0.8 mm/0.030" adjustable
- Four locking probe positions axial or at angles of 90°, 180° or 270°
- MarConnect data output for simple data transmission, compatible with common data recording systems
- Messages indicating when ranges exceeded or undershot
- Sturdy housing made of cast aluminum for accurate and reliable measurement operation over many years
- Reading of all the parameters after the measurement is completed

stylus tip (Variant selectable)

selectable parameters: Ra, Rmax/Ry, Rz

battery for improved service life



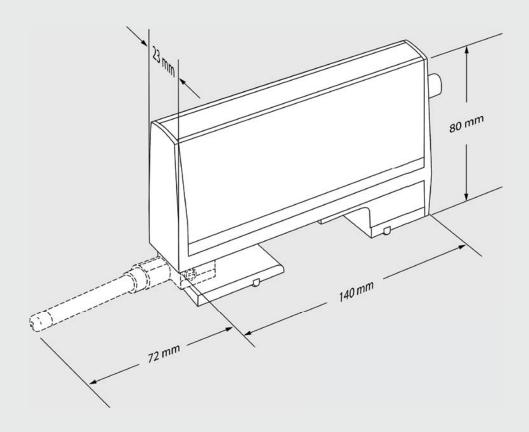
PocketSurf IV



Roughness measurement with measuring tripod

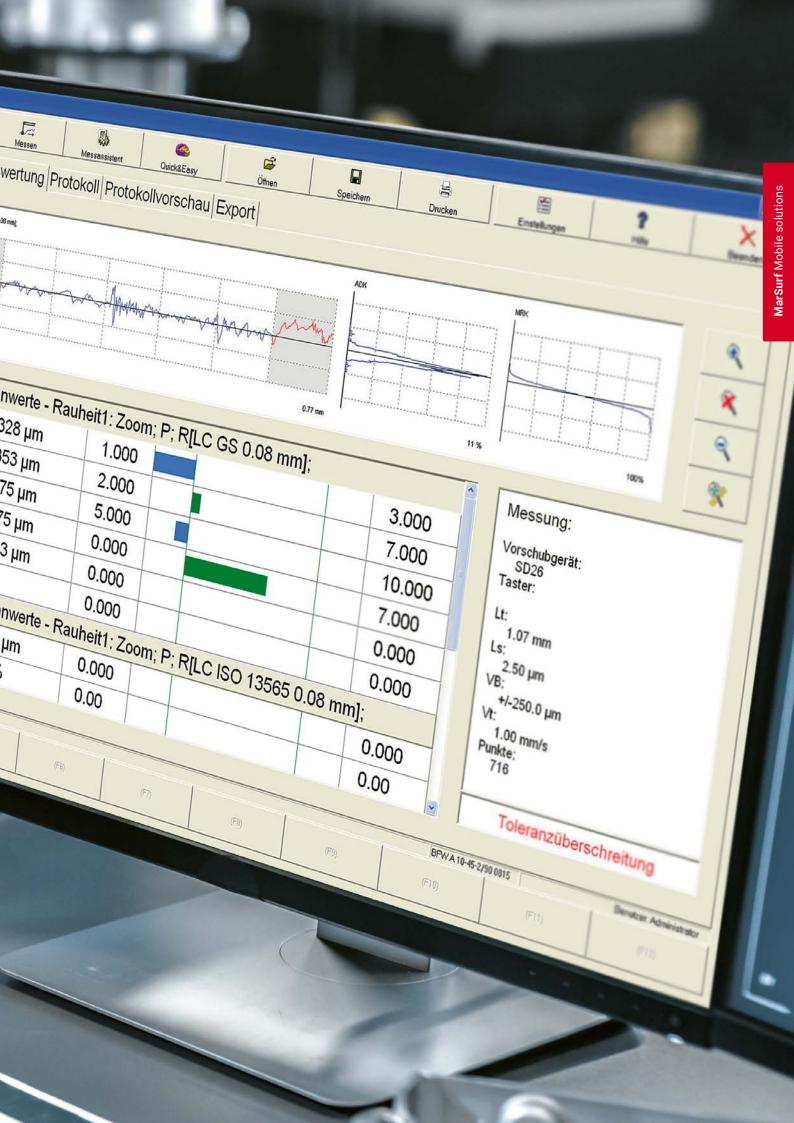
MarSurf PocketSurf IV

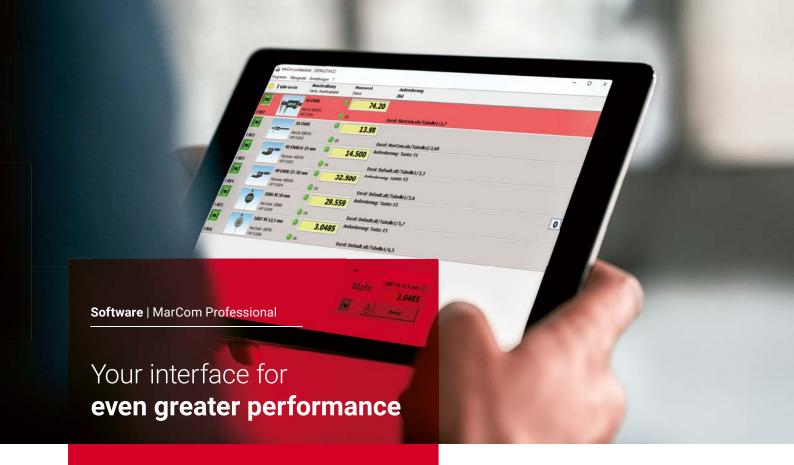
Item no. 2191802 (5 μm stylus tip) | Item no. 2191800 (10 μm stylus tip)



Measuring principle	Stylus method
Probe	Piezoelectric skidded probe
Parameters	Ra, Ry, Rmax, Rz
Unit of measurement	metric/inches
Measuring range	Ra - 6.35 μm/250 Ry, Rmax, Rz - 25.3 μm/999 μin
Profile resolution	0.01 μm/1 μin
Number n of sampling lengths as per ISO/JIS	selectable: 1 to 5
Stylus tip	5 μm/.0002" (item no. 2191802)
	10 μm/.0004" (item no.2191800)
Measuring force (N)	15
Data interface	RS-232C, USB
Battery	Battery, 9 V
Dimensions	140 x 76 x 6.35 mm







Two steps to the goal: Combine your measuring instruments with the multifunctional MarCom Professional software. This versatile interface tool combines data acquisition and data transfer with your data processing in a straightforward way. How you process the collected data is entirely up to you:

Choose your output medium and vary it between four output formats:

- Virtual interface box: CAQ/SPC software
- Intelligent Excel interface: Microsoft Excel
- Emulation keyboard: any Windows software
- ext file: flexible data processing

Powerful and user-friendly

Perfectly coordinated: MarCom Professional is the ideal data transfer software for your quality assurance and manufacturing needs. A number of useful functions offer users maximum convenience when recording and transferring measurements.

Advantages:

- · IATF ready: Transfers and displays the measuring equipment ID as well as item and serial number to clearly allocate the measuring equipment to the measurements
- · Tab settings in up to 3 areas: settings, device parameters and goal
- · Scalable measurement value display
- · Manual drag and drop sorting of device overview
- · Additional values are transferred to supplementary columns
- · Device parameters can be preset: Reference values as well as function locks can be queried and changed on the instrument

Established software

for any situation

The MarWin software platform from Mahr has established itself as a measuring and evaluation software package in over sixty countries and is used by many Mahr reference customers. It is the overarching software base for numerous Mahr product families (MarSurf, MarForm and MarOpto). MarWin Easy Roughness is your first choice for all MarSurf applications thanks to its versatile customization and configuration options and comprehensive functions.



Compatible with all PC-based MarSurf applications



"Evaluation" screen: Result with profile, AD curve, Mr curve and tolerance monitoring



Section from the "RoughnessPlus" section. Virtual rulers to interactively set distances in X and Z direction in the profile field

Advantages:

- · Easy to operate with many measuring and evaluation criteria
- · Predefined, standardized thread parameters and curves for quick and reliable operation
- · Detailed result records with profile, AD curve, Mr curve and tolerance monitoring
- · Integrated measuring assistant: strategic setting of measuring conditions for certain measuring tasks including instructions to guide the user
- · Select from over 80 parameters for R, P and W profiles according to current ISO/JIS or MOTIF standards (ISO 12085)
- · Automatic functions for choosing cut-off and traversing length in accordance with standards (patented)

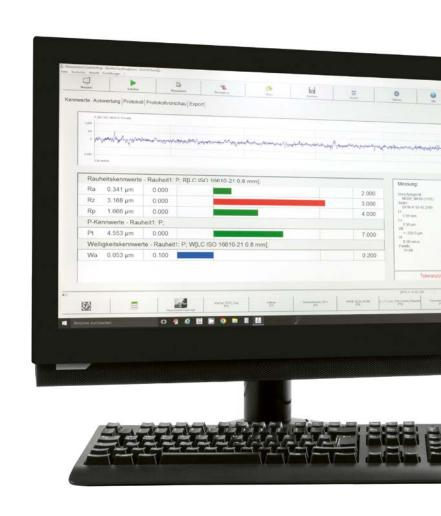
Clever combination:

High performer for surface measurements

Combine the new MarSurf M 310/M 410 with the tried and tested MarWin EasyRoughness software and use it as a drive unit for your surface measurements. This adds many parameters to the measuring spectrum, enabling you to complete even more comprehensive evaluations, combining the handiness of the MarSurf M 310/M 410 with the advanced range of software functions.

Simply connect the measuring instrument to the computer by cable or wireless technology. Roughness software is your first choice for all MarSurf applications thanks to its versatile customization and configuration options and comprehensive functions, such as cutting profiles, exporting data, multiple measurements, and much more.

- Numerous functions already included in the software, such as cutting profiles, exporting data, and completing multiple measurements
- Software can be upgraded to include a variety of options, such as "OS-STAT" "Digital I/0" or "Profile processing"
- User administration for logging on and administering users with different rights
- Automatic export of profile files, results files, and records in PDF format
- Interactive zoom to specify a profile section to be evaluated and recalculate selected parameters



Highlights

at a glance

Multiple measurement

Twin contour and multiple measurements can be carried out with segmentations. Depending on the drive unit selected and the measuring stand, it is possible to perform an automatic zenith search, implement absolute and relative positioning, and program automatic processes. The software provides a measuring station view with operating messages and sometimes photos between measurements.

Profile processing


This function makes it possible to process profiles, such as cutting out valleys or peaks, simulating spheres, mirroring profiles, rotating profiles, integrating additional ranges, or merging two or more profiles into a new one. In addition, edge filters hide

Virtual rulers

Interactive setting of distances in X and Z direction in the profile field make it possible to view defined profile sections.

Start program sequences using function keys

A user-friendly click is all it takes to activate results, profiles, globally standardized parameters and characteristic curves. They can then simply be output in the record. The entries can be selected directly from the "Surface parameters", "Evaluation", "Measuring record", and "Record preview" tabs, making the system quick and simple to use.



MarSurf MD 26 with EasyRoughness mobile software





MarSurf M 410 with





An M 410 can be connected to the software wirelessly or with a cable.



One software, many possibilities

Option "Digital I/0"

Item number: 6268392

For all MarWin software, digital I/O box with 8 inputs/8 outputs, "Digital I/O" license and remote control functionality e.g. via PLC to integrate the MarWin measuring station into a production process.

Option

"User-defined parameters"

Item number: 6292270

To integrate customer-specific parameters programmed by Mahr application engineering.

Option "OS-STAT"

Item number: 6292268

For easy export of features as per Q-DAS including manual support of 31 AutoKeys.

Option

"Dominant waviness"

Item number: 6292203

As per VDA 2007: 2007-02 with calculable thread parameters WDSm, WDc and WDt.

Option

"Profile processing"

Item number: 6292269

With the three functional areas: edge filters to hide areas, profile processing (e.g. cutting out valleys or peaks, simulating spheres, mirroring profiles, rotating profiles, adding additional areas etc.) as well as profile processing (merging two or more profiles into a new one).

Option

"QS-STAT Plus"

Item number: 629227

For exporting features as per Q-DAS including manual and the possibility of changing the type, length and description, for example, as well as incorporating customer requirements and/or measuring programs. Mobile roughness measurement

Valuable additions Spare parts and accessories

Spare part components of a piece of measuring equipment are often not simply spare parts when it comes to a defect. Much more than that, they expand your room to maneuver as a metrologist by offering you additional or more accurate measuring options for your instrument.



PHT3-350

Item number: 6111521

Compatible with MarSurf PS 10 and M 310

- · System: Single-skid probe
- · Skid radius: in tracing direction 25 mm, perpendicular 1.45 mm
- · Floating point: 0.9 mm in front of the stylus
- Measuring range: 350 μm
- · Specifications: for holes starting at 3 mm Ø, to 17 mm depth, min. workpiece length = traversing length + 1 mm



PHT11-100

Item number: 6111524

Compatible with MarSurf PS 10 and M 310


- · System: Single-skid probe
- · Skid radius: in tracing direction 25 mm, perpendicular 2.9 mm
- · Floating point: 0.8 mm in front of the stylus
- Measuring range: 100 μm
- Specifications: for flat surfaces, bores starting at 11 mm Ø to 14 mm depth, grooves from 2.5 mm width and up to 7.5 mm depth

PHTF 0.5-100

Item number: 6111522

Compatible with MarSurf PS 10 and M 310

- · Caibration using PGN geometry standard
- · System: Single-skid probe
- Skid radius: in tracing direction 25 mm, perpendicular
- · Floating point: 0.6 mm next to the stylus
- Measuring range: 100 μm
- Specifications: e.g. for tooth flanks starting from module 0.8





PHTR-100

Item number: 6111525

Compatible with MarSurf PS 10 and M 310

- · System: Single-skid probe with side skid
- · Skid radius: 0.3 mm in tracing direction
- Stylus: 2 µm, 90 °
- Specifications: For measurements on concave and convex surfaces
- · Calibration: using PGN geometry standard
- Measuring range 100 μm

PT150

Item number: 6111523

Compatible with MarSurf PS 10 and M 310

- · System: Dual-skid probe
- · Skid radius: in tracing direction 50 mm, perpendicular 3 mm
- Floating point: 4.5 mm in front of the stylus
- Measuring range: 150 μm
- · Specifications: for sheets and roller surfaces

Note: Important - probe extension required!



Probe extension PHT

Item number: 6850540

Compatible with MarSurf PS 10 and M 310

Probe extension PHT (80 mm) for P probes, e.g. for measuring points located deep inside cylinders



Magnetic fixture

Item number: 6850500

Compatible with MarSurf PS 10 and M 310

Magnetic fixture to directly attach the MarSurf M 310 to magnetic measuring objects (e.g. sheets and rollers)





Measuring stand 815 MA

Item number: 4416000

Compatible with MarSurf PS 10 and M 310

- · Support arm with two joints
- Powerful ON/OFF magnet
- · Magnetic force transferred via flat and prismatic base and front of the machine base
- · Stainless steel column and support arm
- · Fine adjustment at support arm

Measuring stand ST-D

Item number: 6710803

Compatible with MarSurf PS 10 and M 310

- Height adjustment of holder using handwheel 0 up to 300 mm
- Dimensions: 175 x 190 x 385 mm
- · Weight: approx. 3 kg



Measuring stand ST-G

Item number: 6710807

Compatible with PS 10, M 310, M 410

- Granite base plate with a 10 mm T-groove for clamping workpiece holders.
- · Height adjusted with handwheel for easy and accurate setup of the relevant measuring height.
- Dimensions: 500 x 300 x 415 mm (L x W x H)




Holder on measuring stand ST-D / F / G

Item number: 6910294

Compatible with MarSurf M 410/MD 26

For attaching the entire M 410 or the MD 26 drive unit to a measuring stand.





PS10/M 310 holder

Item number: 6910209

Compatible with PS 10, M 310

MarSurf PS 10/M3 10 holder for attaching the PS 10/M 310 to an ST-D, F, G measuring stand

RD 18 C/PHT drive measuring tripod holder

Item number: 6910435

Compatible with PS 10, M 310

For attaching the cylindrical drive unit to a measuring tripod with holes of 8 mm diameter



Handheld support

Item number: 6910434

Compatible with MarSurf PS 10 and M 310

Handheld support for manual use with prismatic contact surfaces for versatile options

Extra: Height adjustment for handheld support (pair)

Item number: 6850720



Case PS 10/M 310

Item number: 7012054 for MarSurf M 310, 6910252 for MarSurf PS 10

Compatible with MarSurf PS 10 and M 310

Case for transportation and storage



PPS parallel vise for clamping measuring objects

Item number: 6710604

Compatible with MarSurf PS 10, M 310 and M 410

• Jaw width: 70 mm • Jaw height: 25 mm · Span width: 40 mm · Total height: 58 mm · Weight: 2 kg



Collet chuck for perpendicular measurements

Item number: 6850738

Compatible with MarSurf PS 10 and M 310

Collet chuck for MarSurf PHT drive C2, for precise measurements in transverse direction in the production process for Ø 5 mm to 80 mm (with probe protection 6850724 for Ø 100 mm)



Probe protection, steel

Item number: 6850716

Compatible with MarSurf PS 10 and M 310

Other probe protection:

With V-block attachment, steel

Item number: 6850715

Plastic

Item number: 7028532

With V-block attachment, plastic

Item number: 7028530



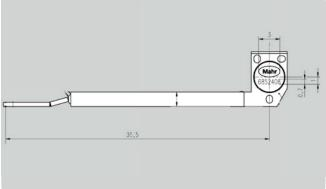
PHT Drive C2 Set

Item number: 6910426

Compatible with MarSurf PS 10 and M 310 PHT drive C2 set MarSurf for transverse tracing

- Traversing length: 5.6 mm
- Including probe protection and V-block attachment





BFW probe arm A 10-45-2/90°

Item number: 6852403

Compatible with MarSurf M 410

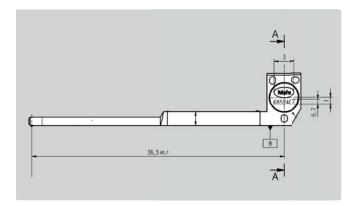
- For bores from Ø 11 mm
- · Probe included in standard set
- · Stylus tip radius/material: 2 µm/diamond
- · Cone angle of stylus tip: 90 °
- Measuring range: ±250 μm
- · Length A (Length beneath probe arm): 8.0 mm
- · Length B (length to center of holder): 36.5 mm
- Can be used for holes from Ø 11 mm: approx. 30.0 mm

BFW probe arm A 0,7-45-2/90°

Item number: 6852408

Compatible with MarSurf M 410

- For holes from Ø 0.9 mm
- · Stylus tip radius/material: 2 μm/diamond
- · Cone angle of stylus tip: 90 °
- Measuring range: ±250 μm
- Length beneath probe arm: 0.1 mm
- · Length to center of holder: 36.5 mm
- Can be used for bores from Ø 0.9 mm: approx. 10.0 mm
- Bores from Ø 2.5 mm: approx. 30.0 mm



BFW probe arm A 1.4-45-2/90°

Item number: 6852407

Compatible with MarSurf M 410

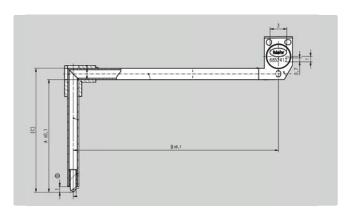
- For bores from Ø 1.5 mm
- · Stylus tip radius/material: 2 µm/diamond
- Cone angle of stylus tip: 90 $^\circ$
- Measuring range: ± 250 μm
- Length A (length beneath probe arm): 0.2 mm
- · Length B (length to center of holder): 36.5 mm
- Can be used for bores from Ø 1.5 mm: approx. 30.0 mm

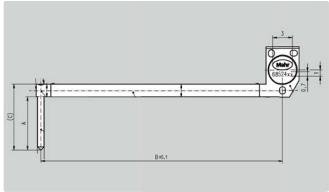
BFW probe arm A 4-45-2/90°

Item number: 6852404

Compatible with MarSurf M 410

- For bores from Ø 4.5 mm
- Stylus tip radius/material: 2 μm/diamond
- Cone angle of stylus tip: 90 $^\circ$
- Measuring range: ±250 μm
- · Length A (length beneath probe arm): 2.0 mm
- · Length B (length to center of holder): 36.5 mm
- Can be used for bores from Ø 4.5 mm: approx. 30.0 mm





BFW probe arm A 22-45-2/90°

Item number: 6852412

Compatible with MarSurf M 410

- · For depressions up to approx. 20 mm
- · Stylus tip radius/material: 2 μm/diamond
- · Cone angle of stylus tip: 90 °
- Measuring range: ±250 μm
- · Length A (length beneath probe arm): 20.0 mm
- · Length B (length to center of holder): 36.5 mm
- Can be used for holes from Ø 23 mm: approx. 30.0 mm

BFW probe arm A 10-135-2/90°

Item number: 6852411

Compatible with MarSurf M 410

- For measuring range ± 750 μm
- For bores from Ø 11 mm
- Stylus tip radius/material: 2 µm/diamond
- · Cone angle of stylus tip: 90 °
- Measuring range: ±750 μm
- · Length A (length beneath probe arm): 8.0 mm
- · Length B (length to center of holder): 126.5 mm
- Can be used for holes from Ø 11 mm: approx. 123 mm



81,5:0,1 78 *) 78,7:0.1

BFW probe arm A 4-90-2/90°

Item number: 6852406

Compatible with MarSurf M 410

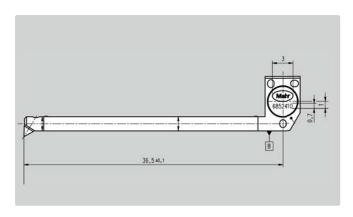
- For measuring range \pm 500 μ m, for bores from Ø 4.5 mm
- · Stylus tip radius/material: 2 µm/diamond
- Cone angle of stylus tip: 90 °
- Measuring range: ±500 μm
- · Length A (length beneath probe arm): 2.0 mm
- · Length B (length to center of holder): 81.5 mm
- Can be used for bores from Ø 4.6 mm: approx. 75.0 mm

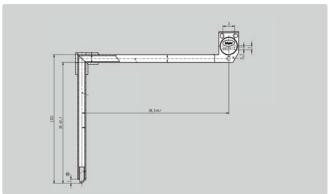
BFW probe arm A 42-90-2/90°

Item number: 9048671

Compatible with MarSurf M 410

- · For depressions up to approx. 40 mm
- · Stylus tip radius/material: 2 µm/diamond
- Cone angle of stylus tip: 90 °
- Measuring range: ±500 μm
- · Length A (length beneath probe arm): 40.0 mm
- · Length B (length to center of holder): 81.5 mm
- · Can be used for bores from Ø 43 mm approx. 78.0 mm





Probe arm BFW A 2,8-45-2/60°

Item number: 6852410

Compatible with MarSurf M 410

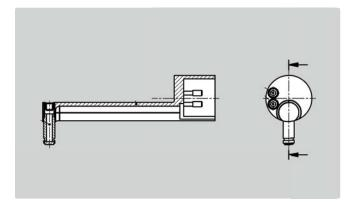
- Probe arm with tip at 32° angle
- Stylus tip radius: 2 µm
- Cone angle of stylus tip: 60°
- Measuring range +/-250 μm

Probe arm BFW A 32-45-2/90°

Item number 6852413

Compatible with MarSurf M 410

- Probe arm for depressions up to approx. 30 mm
- Stylus tip radius: 2 μm
- Cone angle of stylus tip: 90°
- Measuring range +/-250 μm



Skid for BFW probe arms

Item number: 6852402

Compatible with MarSurf M 410 Only for default probe arm

Total length 46.4 mm



USB-Scanner Xenon 1900 Honeywell

Item number: 3028620 (cable version),), 3028820 (wireless version)

Compatible with MarSurf M 310

Area imaging scanner to record barcodes/QR codes in conjunction with the MarWin EasyRoughness software





PP vee-block

Item number: 6710401

Compatible with MarSurf PS 10, M 310 and M 410

- · Vee-block PP with four different vee-blocks to hold turned parts for testing diameters from 1 mm to 160 mm
- Dimensions (mm): 80 x 100 x 40
- Weight: 1.5 kg
- · Includes tension springs to clamp light measuring objects in the vee-block

XY table CT 120

Item number: 6710529

To hold and align measuring objects Compatible with MarSurf PS 10, M 310 and M 410

- · Can be moved 15 mm in two coordinates.
- Table surface (mm): 120 x 120 with two quick clamping shoes in the vee-block



Testing and geometry standard (ISO 5436-1, C3) including DAkkS/

DKD calibration certificate

Item number: 6820520

Compatible with MarSurf PS 10 and M 310

- Rz, Rmax 9.5 μm, Ra 3.0 μm
- RSm 100 µm
- · Large measuring surface




Precision vises 109 PS, set

Item number: 4246819

Compatible with MarSurf PS 10, M 310 and M 410

- With mini precision vise sets, V-blocks, carrier plates, tripods and mini indexing heads in the plastic case
- · Jaw width: 15/25/35 mm



Roughness standard PRN 10

Item number: 6820420

Compatible with MarSurf PS 10, M 310 and M 410

- · Including Mahr calibration certificate
- · Surface standard with turned profile, chrome-plated, profile approx. 10 µm
- · For testing the roughness measuring station



MSS 3 Mahr surfaces combi standard ISO 5435-1, Type A1 and C3

Item number: 9047438

Compatible with MarSurf PS 10, M 310 and M 410

- · Cuboid shape with sinusoidal periodic profile, depth adjustment groove, optical flat range
- · Metal with nickel layer
- Parameters approx.: Depth adjustment groove Pt 12.0 μm, Rmax 3.0 μ m, Rz 3.0 μ m, Ra 1.0 μ m, optical flat surface Rz0 0.02 µm
- · Without calibration certificate



Wireless printer set

Item number: 6910271

Compatible with MarSurf M 310/M 410

- Set consisting of Star Micronics SM-L200 Bluetooth® printer and USB wireless adapter
- For printing results and profiles either with cable or wireless



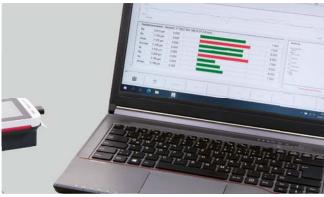
Data connection cable

Item number: 4102603

Compatible with MarSurf PS 10 / M 310 / M 410

- · USB bidirectional DK-U1 for connecting to MarCom software
- · For transferring measuring results, e.g. to Excel





USB wireless adapter

Item number: 3008896

Compatible with MarSurf M 310/M 410

- For transferring the measuring results data to MarCom
- · For use with the wireless Star Micronics SM-L200 Bluetooth® printer

Marwin Easy Roughness mobile

Item number: 6299436

Compatible with MarSurf M 310/M 410/MD 26

- Roughness software for advanced evaluation
- Software for controlling the MarSurf M 310/M 410 and MD 26



MGS 1 geometry standard incl. Mahr calibration certificate

Item number: 6800000KAL

Compatible with MarSurf PS 10 / M 310 / M 410

- MGS 1 geometry standard
- ISO 5436-1, type C3
- · Sinusoidal profile, glass
- Parameters approx.: Rmax 1.0 μm, Rz 1.0 μm, Ra 0.3 μm



MGS 1 geometry standard incl. DAkkS/DKD calibration certificate

Item number: 6800000DKS

Compatible with MarSurf PS 10 / M 310 / M 410

- MGS 1 geometry standard
- ISO 5436-1, type C3
- · Sinusoidal profile, glass
- Parameters approx.: Rmax 1.0 μm, Rz 1.0 μm, Ra 0.3 μm



MGS 3 geometry standard incl. Mahr calibration certificate

Item number: 6800001KAL

Compatible with MarSurf PS 10 / M 310 / M 410

- · MGS 3 geometry standard
- · ISO 5436-1, type C3
- · Sinusoidal profile, glass
- Parameters approx.: Rmax 3.0 μm, Rz 3.0 μm, Ra 0.9 μm



MGS 3 geometry standard incl. DAkkS/DKD calibration certificate

Item number: 6800001DKS

Compatible with MarSurf PS 10 / M 310 / M 410

- · MGS 3 geometry standard
- ISO 5436-1, type C3
- · Sinusoidal profile, glass
- Parameters approx.: Rmax 3.0 μm, Rz 3.0 μm, Ra 0.9 μm



MGS 10 geometry standard incl. Mahr calibration certificate

Item number: 6800002KAL

Compatible with MarSurf PS 10/M 310/M 410

- MGS 10 geometry standard
- ISO 5436-1, type C3
- · Sinusoidal profile, glass
- · Parameters approx.: Rmax 9.0 μ m, Rz 9.0 μ m, Ra 2.0 μ m



MGS 10 geometry standard incl. DAkkS/DKD calibration certificate

Item number: 6800002DKS

Compatible with MarSurf PS 10/M 310/M 410

- MGS 10 geometry standard
- ISO 5436-1, type C3
- · Sinusoidal profile, glass
- · Parameters approx.: Rmax 9.0 μm, Rz 9.0 μm, Ra 2.0 μm

Roughness: **Parameters**

Use our practical folding card to keep all relevant parameters on hand – in one place and available at a glance.



Mahr GmbH Carl-Mahr-Straße 1 37073 Göttingen Germany

Tel.: +49 551 7073 800 info@mahr.com www.mahr.com